



GaAs + GaN Technology

THE WORLD's SMALLEST OUTDOOR 60W Low Ku-Band BUC +70C Operation

Features: ALKL60-XXXXXX

- Hyper-Light Package Design Only 3.5lbs (1.6kg)
- ♦ Extreme Stability, Reliability and Performance
- ♦ Built-in HPA Overdrive Circuit Protection
- ♦ Built-in Optimized Linearization
- ♦ Built-in Ultra Receive Band Reject Filter
- ♦ Built-in Anti Vibration Technology
- ♦ Built-in DC Input Noise Suppression Filter
- ♦ Extreme GaN Linearity and Efficiency
- ♦ Exceeds ALL IESS-308/309 Phase Noise Standards
- ♦ Triple protection sealed waveguide output
- ♦ Field Replaceable IP68 Rated Extra Long Life Fans
- ♦ Fully Assembled, and Rigorously Tested in the USA
- ♦ 3 Year Warranty

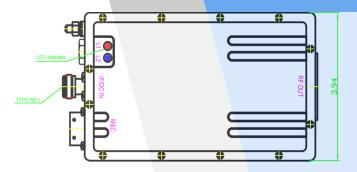


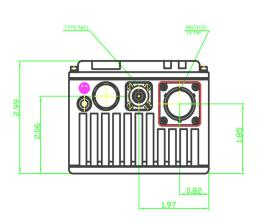
Design Overview:

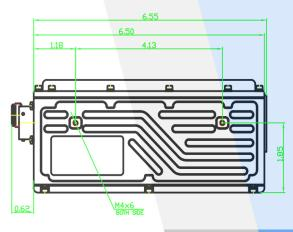
The "LIGHTWEIGHT" series (12.75 - 13.25GHz) Low Ku-Band BUCs are the next generation of the World's Smallest feed-horn & boom-arm mountable BUCs in the industry, weighing-in only at 3.5lbs (1.6kg) and handling output power of 60W (min) at the Low Ku-Band frequencies. We've picked the best of both worlds as we implemented the most mature, proven efficient and reliable GaAs + GaN High Power Amplifiers with internal overdrive protection. We've chosen an absolute and "No Corner Cutting" concept in our design. Its weatherproof and robust Hyper-Light package is constructed with the most advanced mechanical precision engineering in mind. We've taken absolutely no compromises during each of the design stages using only the toughest aerospace grade aluminum based metal with the most efficient heat disposal properties. Each unit is vigorously tested at our California facility according to our ATP (acceptance testing procedure).

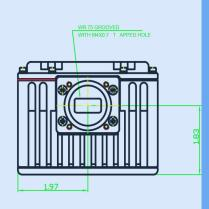
TECHNICAL SPECIFICATIONS	
Operating RF Frequency	12.75 - 13.25 GHz
Operating IF frequency	950 to 14 <mark>50 MHz</mark>
Local Oscillator	11.80 GHz
Rated Output Power Linear Power SR @ -26dBc	60W 47.8 dBm PSAT (min) 48W 46.8 dBm PLIN (min)
IF Connector	N-type (50 Ohm) F-type (75 Ohm)
Prime Power via MS Connector	+ 22 - 55 VDC 290 <mark>W PSAT & 220</mark> W @ P-LIN
10MHz External Ref. (Internal High Stability Optional)	10MHz Referen <mark>ce Level: 0dBm</mark> +/- 5dBm
Output Interface	WR75 Sealed & Grooved
Gain (Temperature Compensated)	66 <mark>dB(min.) 72 dB</mark> (typ)
TX Gain variation 50MHz	± 0.5 dB
TX Gain variation 500MHz	± 1.5 dB
Built-in Receive Reject Filter	Suppression by +70dB Std.
Stealth Linear operation mode (optional)	LE <mark>D Shut-Off Si</mark> lenced fans
TX Gain Flatness	± <mark>0.75 dB max. o</mark> ver 40 MHz
IMD3 (two tones) 3dB off Rated Power	-25 dBc max. 2 signal 5MHz apart at P-LINEAR
In-Band/Out-band Spurious	-60dBc max.
Input VSWR	1.5:1
Output VSWR	1.3:1
Spectral Regrowth Linearized at PLINEAR (QPSK at 1.5x and OQPSK at 1.0x symbol rate offset with 2dB back-off from rated power)	-30 dBc
Group Delay	Ripple 1 nsec point to point max.
AM/PM Conversion	1.0°/dB max. at 3 dB output backoff
Noise Power Density (TX)	-85dBm/Hz
Noise Power Density (RX)	-155dBm/Hz (10.95 - 12.75 GHz)
Phase Noise (Up Converter) (Ext. Ref.)	-55 dBc/Hz @ 10 Hz -115dBc/Hz -65 dBc/Hz @ 100 Hz -135dBc/Hz -75 dBc/Hz @ 1 kHz -150dBc/Hz -85 dBc/Hz @ 10 kHz -155dBc/Hz -95 dBc/Hz @ 100 kHz -160dBc/Hz
Monitor & Control	RS232/485 + Ethernet
Environmental MIL-STD Vibration MIL-STD	Compliant with MIL-STD810E MIL-STD810F, Method 514.5 C-2 Transport
Operating Temperature Range	- 40° C to + 70°C
Storage Temperature Range	- 60°C to + 85°C
Fan Rating / Field Replaceable	IP 68, Field Replaceable
Humidity	100% Condensing, IP67 Rated
Shock	20 g peak, 11 msec, 1/2 sine
Altitude	21,500ft, 6,500m
Dimensions	6.55" x 3.94" x 3" (166x100x76.2 mm) Not including connectors

MECHANICAL DRAWING









PART NUMBERING SYSTEM

AL-"LIGHTWEIGHT MODEL SERIES"

KU - Universal Ku-Band 13.75 - 14.50 GHz

KS - Standard Ku-Band 14.0 - 14.50 GHz

KL - Low Ku-Band 12.75 - 13.25 GHz

40 | 50 | 60 - Rated Power in Watts

N - 50 Ohm IF Input Connector Type | F - 75 Ohm IF Input Connector Type

M - M&C Option - RS232/485 + Ethernet

E - Ethernet Only

R - 10 MHz Ref. Auto Sense | Internal Reference

C - Custom option availability

Example: ALKL60NMR

© 2015 Amkom Design Group Inc.. All rights reserved. All Amkom Design Group Inc. logos and trademarks are the property of their respective owners. Specifications are subject to change without notice. Although every effort has been made to verify the accuracy of the information contained in this document, Amkom Design Group Inc., its officers, employees, and agents disclaim all liability (except for any liability which by law cannot be excluded), for any error, inaccuracy in, or omission from the information contained in this document or any loss or damage suffered by any person directly or indirectly through relying on this information.